



| Applications | Automotive Grade             |  |
|--------------|------------------------------|--|
| Feature      | AEC-Q200 AEC-Q200 Power line |  |
| Series       | MPZ                          |  |
| Status       | Production                   |  |
| Brand        | ТДК                          |  |

|                              | Size           |
|------------------------------|----------------|
| Length(L)                    | 2.00mm ±0.20mm |
| Width(W)                     | 1.25mm ±0.20mm |
| Thickness(T)                 | 0.85mm ±0.20mm |
| Recommended Land Pattern (A) | 0.80mm Nom.    |
| Recommended Land Pattern (B) | 1.00mm Nom.    |
| Recommended Land Pattern (C) | 1.20mm Nom.    |

| Electrical Characteristics |           |  |
|----------------------------|-----------|--|
| Impedance at 100MHz        | 220Ω ±25% |  |
| Rated Current              | 3A        |  |
| DC Resistance (Max.)       | 40mΩ      |  |

| Other   |  |  |  |
|---|--|--|--|
| Operating Temp. Range (Including Self-Temp. Rise) | -55 to 125°C                                       |  |  |
| Soldering Method                                  | Reflow   |  |  |
|   | Iron Soldering                                     |  |  |
| AEC-Q200  | YES  |  |  |
| Packing   | Punched (Paper)Taping [180mm Reel, Tape width 8mm] |  |  |
| Package Quantity                                  | 4000pcs  |  |  |
| Weight  | 0.008g   |  |  |

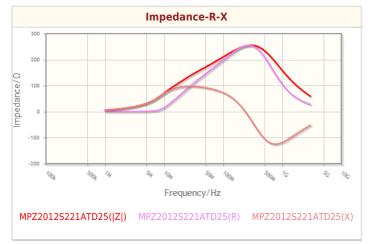
! Images are for reference only and show exemplary products. ! This PDF document was created based on the data listed on the TDK Corporation website.

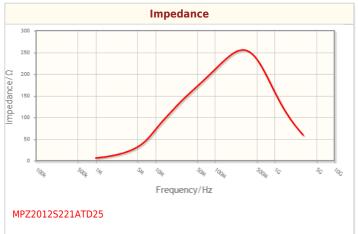
! All specifications are subject to change without notice.





## Characteristic Graphs(This is reference data, and does not guarantee the products characteristics.)





! Images are for reference only and show exemplary products.

! This PDF document was created based on the data listed on the TDK Corporation website.


! All specifications are subject to change without notice.



## MPZ2012S221ATD25



## Associated Images



! Images are for reference only and show exemplary products.

! This PDF document was created based on the data listed on the TDK Corporation website.

! All specifications are subject to change without notice.